# **G** Tee Times Special Events

2017 - Fall Edition

#### User Guide - Table of Contents

**Overview** 

<u>Use Case(s)</u>

Accessing the Tool

Adding a Special Event

Type of Event

Event Settings

Creating a Calendar Event

Editing & Deleting Special Events/Calendar Events

Editing Tee Times Calendar Event

Editing Calendar Events

Deleting Tee Times Calendar Events/Club Calendars

## Overview

**Tee Times Special Events** allows you to create **events** within the **Tee Times Calendar** and on any regular **Club Calendar**. This tool should be used to schedule upcoming events like tournaments that require registration and that's open to all members. You can then use the regular club calendars to help promote the event outside of the Tee Times Calendar.

#### Use Case(s)

- As an Admin, I would like to create Special Events within the Tee Times Calendar for events like tournaments.
- As an Admin, I would like for Golf Events to also show on Club Calendars.
- As an Admin, I would like to create events that members must register for.

## Accessing the Tool

To get started, access the **Tee Times Admin Dashboard. Hover** over **Administration** and **click** on **Special Events.** 

Tee Tim	es Ac	lmin	Das	hboard*
	guration B	ooking		
Proshop Dashboard		Report 7	<b>Fitle</b>	
Special Events	17	Daily (	Operations*	UPDATE
Lottery Manager	Block	Out Starts	Recurring Res	ervations   Manage Delays

The **Special Events** tool will list all special events for the next 6 months.

You can change the date range by using the **datepicker**.

nts 🛛 🗦 Assign Start
10 10 1
Assignmen
00 AM ProShop
0 PM ProShop
0 PM ProShop
0 PM ProShop

You may filter by courses by using the **Select Course dropdown**.

Select Course All Courses	•	Start Date 11/16/2017	End Date 5/16/2018	UPDATE							
					Add Event	🗹 Edit Event	Add Registration	View Registrants	Jimport Start Ass	ignments 🚦	, Assign Starts
Date	Name								Start	End	Assignment
Thursday 11/16/2017	Test								12:00 AM	12:00 AM	ProShop
Tuesday 11/21/2017	Tues 9 & Dine								4:00 PM	4:00 PM	ProShop
Tuesday 12/05/2017	Tues 9 & Dine								4:00 PM	4:00 PM	ProShop
Tuesday 12/19/2017	Tues 9 & Dine								4:00 PM	4:00 PM	ProShop

The **toolbar** above the listed events will allow you to:

- Add an event
- Edit an event
- Add registrations to the event
- View registrants of events
- Import start assignments
- Assign starts for the event

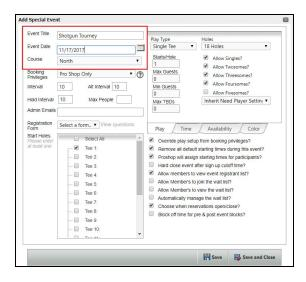
Select Course All Courses	Start Date         End Date           11/16/2017         5/16/2018         \$								
		Add Event	🗹 Edit Event	h Add Registration	View Registrants	lmpo	ort Start Assi	gnments ဦ	, Assign Starts
Date	Name					S	Start	End	Assignment
Thursday 11/16/2017	Test						12:00 AM	12:00 AM	ProShop
Tuesday 11/21/2017	Tues 9 & Dine						4:00 PM	4:00 PM	ProShop
Tuesday 12/05/2017	Tues 9 & Dine						4:00 PM	4:00 PM	ProShop
Tuesday 12/19/2017	Tues 9 & Dine						4:00 PM	4:00 PM	ProShop
		Add Event	🗹 Edit Event	Add Registration	View Registrants	lmpo	ort Start Assi	gnments 🗦	, Assign Starts

## Adding a Special Event

To add a new Special Event, click the Add Event button.



Next, add the Event Title, Event Date, and Course.



Determine **Booking Privileges** for the event. If this is an event that members will register for, set to **Member Booking.** If this is an event whereby your staff will be registering members on their behalf, leave this set as **ProShop Only.** 

Booking Privileges	Pro Shop Only
Interval	Pro Shop Only
Hold Interval	Pro Shop Only (Hidden from All)
Admin Emails	Pro Shop Only (Hidden from Members)
Registration Form	Lottery
Start Holes Please enter at least one	Lottery
at iedst urie	Member Booking 🔚
	Member Booking - Double Crossover
	Member Booking - Shotgun
	Member Booking w Guest Restrictions
	MGA Event
	Twosomes 9 Holes Only
	Twosoffics of Holes officy

Next, add the **Max People** for the event by typing in the max number of participants that may join the event.

Event Title	Shotgun	Tourney
Event Date	11/17/20	017
Course	North	•
Booking Privileges	Membe	r Booking 🔹 🥐
Interval	10	Alt Interval 10
Hold Interval	10	Max People 100
Admin Emails		

Add an **Admin Email** for the event. This email will receive notifications for when members register, edit, or cancel their event.

Hold Interval	10 Max People 100
Admin Emails	elatham@grandkey.com
Registration Form	Select a form  View questions

Beneath the Admin email, you may designate a **Registration Form** for the event. This **dropdown** will list any **forms** created by the **Support Team** for **Events**. If you should need a new form created, please contact Support.

Admin Emails	elatham@grandl	key.com
Registration Form	Select a form.	View questions
Start Holes Please enter	Select a form	All
at least one	Membership	
	Special Events	
	Contact Us	
	Dinner Menu	
	Clubessential	

Move to the right side of the screen to begin setting up the **type of event**.

#### Type of Event

On the right side of the screen, you will determine the **Play Type**, or the type of event. Using the **dropdown**, choose if this is a single tee, double tee, or shotgun event. The booking window will refresh and update various options for the type of play you choose.

Play Type Single Tee	Holes 18 Holes
Starts/Hole       1       Max Guests       0       Min Guests       0       Max TBDs       0	<ul> <li>Allow Singles?</li> <li>Allow Twosomes?</li> <li>Allow Threesomes?</li> <li>Allow Foursomes?</li> <li>Allow Fivesomes?</li> <li>Inherit Need Player Setting T</li> </ul>
Play Time	Availability Color

Next, determine the **amount** of **holes** for the event depending on your courses (typically **18** or **9**).

'lay Type Single Tee  ▼	Holes 18 Holes
Starts/Hole 1 Max Guests 0 Min Guests 0	<ul> <li>Allow Singles?</li> <li>Allow Twosomes?</li> <li>Allow Threesomes?</li> <li>Allow Foursomes?</li> <li>Allow Fivesomes?</li> </ul>
Max TBDs	Inherit Need Player Setting 🔻

Next, choose what types of groups may play for the event. Checkmark all that apply for: Singles, Twosomes, Threesomes, Foursomes, and/or Fivesomes.

If the event starts on another hole besides the first tee, update the Starts/Hole box.

Allow Singles?
<ul> <li>Allow Twosomes?</li> <li>Allow Threesomes?</li> <li>Allow Foursomes?</li> <li>Allow Fivesomes?</li> <li>Inherit Need Player Setting </li> </ul>

Add in the Max Number of Guests, Minimum Number of Guests (typically not designated), and Max Number of TBDs. In most cases, the Max number of Guests and TBDs should match.

lay Type Single Tee	•
Starts/Hole	
Max Guests	
2	
Min Guests	
0	
Max TBDs	
2	

You can now move to more event settings located beneath the type of event box.

#### **Event Settings**

You will determine more event settings for the event by using the following tabs:

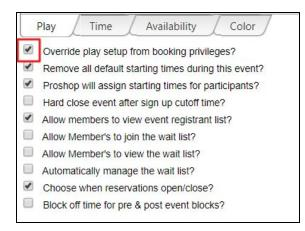
- Booking Rules
- Time
- Availability
- Color



These settings will allow you to determine when the event takes place, when reservations will open for the event, and even set an event color to display on the Tee Times Calendar.

Beneath the **Play** tab you can set up various settings for booking privileges, starting times, assignments, waitlist. This is the master list for the rest of the tabs that will follow.

Checkmark to apply the rule.



To learn more about each setting, hover over the setting for detailed information.

Override play setup from booking privileges?	
The default course setup, party sizes, guest, and TBD player set	tings from the selected event privileges will be used if this is not checked.
Proshop will assign starting times for participants?	

Next, **click** on the **Time tab** to set up when the first start will begin and when the last start will begin.

First Start			Last Start	
12:00 AN	1	Q	12:00 AM	C

Using the **time pickers**, you can **choose** a **time**.

/		Starting Time( First Start	s)	Last Start	C
	11111	10:00 AM	8	2 12:00 AM	
		Time	Picker		
12:00 AM	12:30 AM	1:00 AM	1:30 AM	2:00 AM	2:30 AM
3:00 AM	3:30 AM	4:00 AM	4:30 AM	5:00 AM	5:30 AM
6:00 AM	6:30 AM	7:00 AM	7:30 AM	8:00 AM	8:30 AM
9:00 AM	9:30 AM	10:00 AM	10:30 AM	11:00 AM	11:30 AM
12:00 PM	12:30 PM	1:00 PM	1:30 PM	2:00 PM	2:30 PM
3:00 PM	3:30 PM	4:00 PM	4:30 PM	5:00 PM	5:30 PM
6:00 PM	6:30 PM	7:00 PM	7:30 PM	8:00 PM	8:30 PM
9:00 PM	9:30 PM	10:00 PM	10:30 PM	11:00 PM	11:30 PM

Under **Pre & Post Event Blocks,** you may **block off** the **Tee Times Calendar** so individual reservations cannot be made before or after the event. This allows for a buffer for set-up and clean-up for the event.

Starting Time(s) First Start		Last Start	
10:00 AM	Ø	10:00 AM	ç
Pre & Post Event Blo Pre-Block Begins		Post-Block Ends	
		Post-Block Ends 7:00 PM	

Determine when you will **begin accepting reservations** for the events and when **reservations will end** via the **Availability tab**.

Here you will use the **datepicker** to determine the day that the reservations will begin and using the **time picker** choose what time they will start on the day selected.

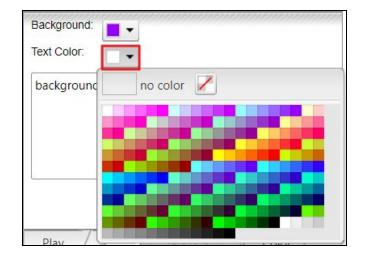
	Time 12:00 AM	Ø
Stop Acceptin	ng Reservations	
Rolling End?		
	Time At 12:00 AM	O
	Time	

Follow the same for when reservations will end, or **click Rolling End** to set the reservations to end at a determined number of hours prior to the event.

11/1/2017	Time	12:00 AM	Q
Stop Accepting R Rolling End?	leservations		
		Hours Prior 4	

Lastly, **click** on the **color tab** to choose a color for the event that will display on the **Tee Times Calendar.** 

ackground:		



Using the **background** and **text dropdowns**, **choose** a **color** to display.

Click Save to save and post the event to the Tee Times Calendar.



## Creating a Calendar Event

To add the event to a regular **Club Calendar**, **click** on **Create Calendar Event** from the **Add Special Event window**.

Event Title	Shotgun Tourney	Play Type	Holes
Event Date	11/17/2017	Shotgun •	18 Holes 🔻
Course	North •	Starts/Hole	<ul> <li>Allow Singles?</li> <li>Allow Twosomes?</li> </ul>
Booking Privileges	Member Booking •	Max Guests 2	Allow Threesomes?
Hold Interval	10 Max People 100	Min Guests	Allow Foursomes?     Allow Fivesomes?
Admin Emails	elatham@grandkey.com	0 Max TBDs	Inherit Need Player Set •
Registration Form	Special Even  View questions	2	
Start Holes Please enter at least one	Select All         ✓       Tee 1:         ✓       Tee 2:         ✓       Tee 3:         ✓       Tee 4:         ✓       Tee 5:         ✓       Tee 6:         ✓       Tee 8:         ✓       Tee 9:         ✓       Tee 10:	<ul> <li>Remove all default</li> <li>Proshop will assign</li> <li>Hard close event a</li> <li>Allow members to</li> <li>Allow Member's to</li> <li>Allow Member's to</li> <li>Automatically man.</li> <li>Choose when reserved</li> </ul>	view the wait list?
Re Re	move Greate Calendar Event	Save as New	Save Save and Close

**Click OK** on the warning pop-up that is verifying you wish to create a calendar event.

www.grandkeyclub.com says:			×
Are you sure you wish to create a calendar even	ent for this gol	f event?	
	ОК	Cancel	

**All event settings** will **transfer** to the **Calendar Event**, so you will not need to set up registration criteria again. For the calendar event, you will be setting a design and adding extra information on the event if needed.

Event Detail				
				0
Event Title	Shotgun Tourney			
Event Color				
Event Summary				
Event Area				
	•			
Event Status	Published <b>v</b>			
Title Position	Site Default 🔻			
Clickable Event Allow Members to I				
Categories Please enter at least one	Select All	*		
	Archive			
	🕒 🗐 Fitness			
	🕒 🔲 Golf			
	Golf Events			
	hotpage	•		
	4	→		
External Event Flyer				
Event Thumbnail				
				•••••••
		Edit Event Flyer	Save	Save and Close

**Choose** an **Event Color** to display on the Calendar Event. This may be a different color than what was chosen for the Tee Times Event display.

Event Title	Shotgun Tourney		
Event Color			
Event Summary			
Event Area			•
Event Area Event Status	Published	•	<b>•</b>

Under **Event Summary**, add a short summary if desired. This will show on the event details.

Event Title	Shotgun Tourney
Event Color	
Event Summary	Shotgun Tournament
Event Area	· · · · · · · · · · · · · · · · · · ·
Event Status	Published <b>v</b>
Title Position	Site Default 🔻
Clickable Event 🗹	Allow Public View?

Event Status should be set to published which will allow members to see the event.

Event Title	Shotgun Tourney		
Event Color			
Event Summary	Shotgun Tournament		
Event Area	<b>T</b>		
Event Status	Published 🔻		
Title Position	Site Default 🔻		
Clickable Event Allow Members to E	Allow Public View?		

**Clickable Event** should be checked as this will allow members to open event details and access the Registration button which will open the Tee Times registration window.

Event Title	Shotgun Tourney		
Event Color			
Event Summary	Shotgun Tournament		
Event Area	<b></b>		
Event Status	Published <b>v</b>		
Title Position	Site Default 🔻		
Clickable Event Allow Members to			

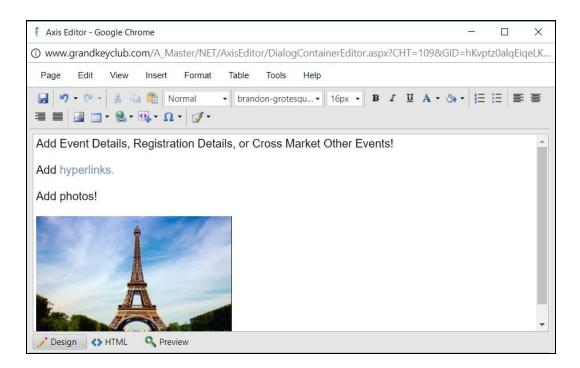
Under **categories**, **checkmark calendars** you wish the event to publish on like the Golf Calendar, and/or the Member Home Page Calendar.

Categories Please enter at least	Select All	*
mes	🖃 🧰 💷 Calendar	
	4	
	🔲 Archive	
	Fitness	
	🗹 Golf	
	Golf Events	
		-
	r — nopage	-

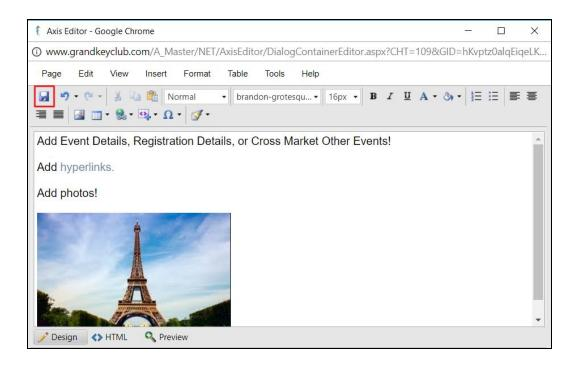
Next, click Edit Event Flyer to launch the website Editor.



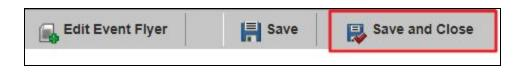
Within the **Editor**, you may add text, imagery, and hyperlinks. This is a great place to add a lengthy description on the event or to cross market other upcoming events. For full Editor training, please review our <u>Editor Article.</u>



Once you have finished adding text within the Editor, click Save.



Click Save and Close to save the event to the designated calendars.



## Editing & Deleting Special Events/Calendar Events

Once you have added your Special Event to the Tee Times Calendar, and Club Calendars, you can easily **edit** and **delete** these events directly from the **Special Events manager**.

**Click** the event within the Special Events manager so it is highlighted in gray.

Click Edit Event to make edits to the event.



#### Editing Tee Times Calendar Event

Make edits within the Special Event tool as needed.

Once edits are made, click Save or Save and Close.

	Shotgun Tourney		Play Type	Holes
Event Date	11/17/2017		Shotgun 🔻	18 Holes 🔻
Course	North	•	Starts/Hole	<ul> <li>Allow Singles?</li> <li>Allow Twosomes?</li> </ul>
Booking Privileges	Member Booking	0	Max Guests	Allow Threesomes?
Hold Interval	10 Max People 100		Min Guests	Allow Foursomes?     Allow Evesomes?
Admin Emails	elatham@grandkey.com		Max TBDs	Inherit Need Player Settin: *
Registration Form	Special Events  View question	s	2	
Start Holes Please enter al least one	Select All           Ø         Tee 1:           Ø         Tee 2:           Ø         Tee 2:           Ø         Tee 2:           Ø         Tee 2:           Ø         Tee 3:           Ø         Tee 5:           Ø         Tee 5:           Ø         Tee 6:           Ø         Tee 7:           Ø         Tee 8:           Ø         Tee 10:           Ø         Tee 10:	-	Remove all default     Proshop will assign     Hard close event a     Allow members to     Allow Member's to     Allow Member's to     Automatically mana     Choose when reserved	view the wait list?

### **Editing Calendar Events**

To edit the calendar event, click Edit Calendar Event.

#### Make edits as necessary.

	Shotgun Tourney	Play Type	Holes
Event Date	11/17/2017	Shotgun 🔻	18 Holes 🔻
Course	North 🔻	Starts/Hole	<ul> <li>Allow Singles?</li> <li>Allow Twosomes?</li> </ul>
Booking Privileges	Member Booking •	Max Guests	Allow Threesomes?
Hold Interval	10 Max People 100	Min Guests	<ul> <li>Allow Foursomes?</li> <li>Allow Fivesomes?</li> </ul>
Admin Emails	elatham@grandkey.com	Max TBDs	Inherit Need Player Setting *
Registration Form	Special Events  View questions	2	
Start Holes Please enter at least one	Select All           ♥         Tee 1:           ♥         Tee 2:           ♥         Tee 3:           ♥         Tee 4:           ♥         Tee 5:           ♥         Tee 6:           ♥         Tee 7:           ♥         Tee 8:           ●         Tee 9:           ♥         Tee 10:	Remove all default     Proshop will assign     Hard close event al     Allow members to v     Allow Member's to v     Allow Member's to v     Automatically mana     Choose when reset	view the wait list?

#### Deleting Tee Times Calendar Events/Club Calendars

To delete the event, **click Remove**. This will also delete the event from any **Club Calendars** that this event was assigned to.

Event Title	Shotgun Tourney	Play Type	Holes
Event Date	11/17/2017	Shotgun •	18 Holes
Course	North •	Starts/Hole	<ul> <li>Allow Singles?</li> <li>Allow Twosomes?</li> </ul>
Booking Privileges	Member Booking 🔹 🕐	Max Guests	Allow Threesomes?
Hold Interval	10 Max People 100	Min Guests	<ul> <li>Allow Foursomes?</li> <li>Allow Fivesomes?</li> </ul>
Admin Emails	elatham@grandkey.com	Max TBDs	Inherit Need Player Settine 🔻
Registration Form	Special Events View questions	2	
Start Holes Please enter at least one	Select All           ♥ <td< td=""><td>Remove all default     Proshop will assign     Hard close event af     Allow members to v     Allow Member's to to     Allow Member's to to     Automatically mana     Choose when reserved</td><td>view the wait list?</td></td<>	Remove all default     Proshop will assign     Hard close event af     Allow members to v     Allow Member's to to     Allow Member's to to     Automatically mana     Choose when reserved	view the wait list?
Ĩ	🗟 Remove 🛛 🔒 Edit Calendar Event	🔜 Save as New	Save Save and Close